

THE BMW 2 SERIES COUPÉ AND CONVERTIBLE.

BMW EFFICIENT DYNAMICS. LESS EMISSIONS. MORE DRIVING PLEASURE.





In 2016 the BMW brand will be celebrating its 100th anniversary. Find out more at **www.next100.bmw**

WANT TO DISCOVER MORE?



A digital version of this brochure is also available. Simply download the brochure app for your device and select the desired model.

Internet use may incur costs, depending on your mobile contract.









THE BMW 2 SERIES COUPÉ AND CONVERTIBLE. TURBO-CHARGED FREEDOM.

FEATURED MODELS.

04 BMW 2 SERIES COUPÉ M240i:

M Performance TwinPower Turbo in-line six-cylinder petrol engine, 340hp (250kW), 18" M light alloy Double-spoke style 436 M wheels, exterior in Melbourne Red metallic paint, Black Dakota leather upholstery, Aluminium Hexagon interior trim with Black, High-gloss interior trim finisher.

BMW 2 SERIES 220d SPORT CONVERTIBLE:

TwinPower Turbo four-cylinder diesel engine 190hp (140kW), 18" light alloy Y-spoke style 384 wheels, exterior in Glacier Silver metallic paint, Coral Red Dakota leather upholstery, Fine Brushed Aluminium interior trim with Black, High-gloss trim finisher.



- **24 BMW TWIN POWER TURBO ENGINES:** At the heart of BMW EfficientDynamics.
- 26 BMW EFFICIENT DYNAMICS: Making light work of lower fuel consumption.
- 28 BMW CONNECTED DRIVE: In touch with your world.
- **30 SUSPENSION:** Innovative systems for more driving pleasure.
- **31 SAFETY:** Technology at the highest level.



INDIVIDUALITY AND CHOICE.

- **34 EQUIPMENT:** SE, Sport, M Sport, M240i, Equipment Highlights, Light Alloy Wheels and Genuine BMW Accessories.
- **48 COLOURS:** Exterior, interior and upholstery colours.
- **52 BMW SERVICE:** BMW Service, BMW Financial Services and BMW Experience.

The BMW 2 Series Convertible.

A free spirit as refreshing as a breeze, inviting you to enjoy relaxed cruising – with the reassurance that you will always have lots of extra power in reserve. Take a seat and enjoy. Sheer Driving Pleasure is rarely this delightful.

HEAVENLY BEAUTIFUL. riangle

FIENDISHLY FAST.

The BMW 2 Series Coupé.

Rebellious, wild and passionate. The latest chapter in the long and illustrious history of the BMW Coupé is a particularly gripping one: just press 'Start' to leave all restraints behind and experience a new dimension of driving pleasure.







RE-WRITE THE RULE BOOK.

It takes 4.8 seconds to accelerate from 0 to 62mph, where the exhilaration is instant. The latest-generation of BMW TwinPower Turbo engines deliver up to 340hp (250kW) of power, whilst reducing fuel consumption. The design is unsurprisingly sporty: a slightly forward-leaning kidney grille, a long bonnet, the dynamic wedge shape – everything about this car communicates movement.







OPEN THE DOOR TO IMPRESSIVE.



The moment you sit inside the cockpit of the BMW 2 Series Coupé, you are at the heart of the car. The upper part of the centre console is ergonomically inclined towards the driver, and the Control Display is perfectly placed for convenience. The frameless windows are particularly elegant and flawless craftmanship ensures that the high-quality, carefully matched materials are displayed to maximum effect.

UNBRIDLE YOUR PASSION.

Dynamic performance in its DNA: Every component in the BMW 2 Series Coupé has been designed for ultimate sportiness. Launch Control, with optional eight-speed Sport automatic transmission uses the utmost engine power, optimal wheel slip combined with perfect gearshift timing for maximum acceleration from a standing start.







THE FRONT: A DECLARATION.

Air resistance is futile. The innovative aerodynamic front of the BMW 2 Series Coupé is designed to reduce drag while the integrated Air Curtain directs the air stream along the front wheel arches reducing air turbulence that slow you down. All in support of one goal: high performance for maximum driving enjoyment.





THE REAR: A CONFIRMATION.

No roof, but plenty of style. The BMW 2 Series Convertible looks particularly impressive: its elegant design bestows the model with a graceful silhouette whether the roof is down or up. The typical L-shaped taillights with LED light bars visually underscore the car's wider track to create a powerful presence on the road.









OPEN-TOP CRUISING.

Like the deck of a boat. The interior is inset into the body, surrounding you with elegance and comfort. In vehicles with automatic transmission, Drive Performance Control provides an invitation to go on another voyage. ECO PRO mode, on both manual and automatic transmissions, maximises fuel economy allowing you to cruise long and far – straight into the sunset.




COME RAIN OR SHINE.

Equally stunning – up or down. The BMW 2 Series Convertible soft-top looks just the part and, with its improved insulation, minimises road noise. Opening and closing the soft-top takes just 20 seconds and can be performed at speeds of up to 31mph – probably the fastest sunrise you'll have ever experienced.











OUTSTANDING RECEPTION.

On the road, yet in touch with the whole world. With BMW ConnectedDrive the BMW 2 Series Convertible offers a whole host of optional Services and Apps to make your journey safer and more enjoyable. With BMW Online Entertainment, a Music on Demand functionality provides access to selected BMW music partners, enabling millions of songs to be chosen for the right soundtrack for any occasion. Just pick and play.







INNOVATION AND TECHNOLOGY.


BMW TWIN POWER TURBO ENGINES: At the heart of BMW EfficientDynamics. BMW EFFICIENT DYNAMICS: Making light work of lower fuel consumption. BMW CONNECTED DRIVE: In touch with your world. **SUSPENSION:** Innovative systems for more driving pleasure. **SAFETY:** Technology at the highest level.





BMW TwinPower Turbo engines. At the heart of BMW EfficientDynamics.

Experience a new dimension of driving pleasure and efficiency with innovative BMW engines featuring TwinPower Turbo technology. This innovation package – a milestone of the BMW EfficientDynamics strategy – combines advanced injection systems and fully variable output control with innovative turbocharger technology for maximum dynamism and efficiency. The result: sheer driving pleasure.



BMW TWIN POWER TURBO FOUR-CYLINDER DIESEL ENGINE 220d.

The BMW TwinPower Turbo four-cylinder diesel engine achieves a peak output of 190hp (140kW), while ensuring an impressively low combined fuel consumption with automatic transmission of just 65.7mpg (4.3l/100km) in the Coupé and 64.2mpg (4.7l/100km) in the Convertible, and with manual transmission the figures for the Coupé are 64.2mpg (4.4l/100km) and 60.1mpg (4.4l/100km) for the Convertible. Featuring a single turbocharger with variable vane geometry and common-rail technology, this engine provides a maximum torque of 400Nm at the low engine speed of 1,750rpm.



BMW M240i (Coupé and Convertible).

- M Performance TwinPower Turbo in-line six-cylin petrol engine with 340hp, 250kW and 500Nm to
- Acceleration 0–62mph Coupé: 4.8 (4.6) seconds Convertible: 4.9 (4.7) seconds
- Top speed
 Coupé and Convertible:
 155 (155) mph / 250 (250) km/h limited
- Combined fuel consumption
 Coupé: 36.2 (39.8) mpg / 7.8 (7.1) l/100km
 Convertible: 34.0 (38.2) mpg / 8.3 (7.4) l/100km
- CO₂ emissions Coupé: 179 (163) g/km Convertible: 189 (169) g/km

BMW 230i (Coupé and Convertible).

- BMW TwinPower Turbo four-cylinder petrol engi 252hp, 185kW and 350Nm torque
- Acceleration 0–62mph Coupé: 5.8 (5.6) seconds Convertible: 6.1 (5.9) seconds
- Top speed
 Coupé and Convertible:
 155 (155) mph / 250 (250) km/h limited
- Combined fuel consumption Coupé: 42.8 (44.1) mpg / 6.6 (6.4) l/100km Convertible: 40.4 (42.2) mpg / 7.0 (6.7) l/100km
 CO, emissions
- Coupé: 147 (134) g/km Convertible: 155 (142) g/km

BMW 220i (Coupé and Convertible).

- BMW TwinPower Turbo four-cylinder petrol engi 184hp, 135kW and 270Nm torque
- Acceleration 0–62mph Coupé: 7.1 (7.2) seconds Convertible: 7.5 (7.7) seconds
- Top speed: Coupé: 146 (143) mph / 235 (230) km/h
 Convertible: 144 (140) mph / 231 (226) km/h
- Combined fuel consumption
 Coupé: 46.3 (47.9) mpg / 6.1 (5.9) l/100km
 Convertible: 43.5 (46.3) mpg / 6.5 (6.1) l/100km
- CO₂ emissions: Coupé: 140 (135) g/km
 Convertible: 149 (140) g/km

BMW 218i (Coupé and Convertible).

- BMW TwinPower Turbo three-cylinder petrol engi 136hp, 100kW and 220Nm torque
- Acceleration 0–62mph Coupé: 8.8 (8.9) seconds Convertible: 9.4 (9.6) seconds
- Top speed Coupé: 130 (130) mph / 210 (210) km/h Convertible: 129 (127) mph / 207 (205) km/h
- Combined fuel consumption Coupé: 50.4 (51.4) mpg / 5.6 (5.5) I/100km Convertible: 47.1 (48.7) mpg / 6.0 (5.8) I/100km
 CO_o emissions
- Coupé: 130 (129) g/km Convertible: 139 (134) g/km

	BMW 225d (Coupé and Convertible).
inder orque	 BMW TwinPower Turbo four-cylinder diesel engine with 224hp, 165kW and 450Nm torque Acceleration 0–62mph Coupé: (6.2) seconds Convertible: (6.4) seconds Top speed Coupé: (151) mph / (243) km/h Convertible: (146) mph / (235) km/h Combined fuel consumption Coupé: (61.4) mpg / (4.6) I/100km Convertible: (57.6) mpg / (4.9) I/100km CO₂ emissions Coupé: (121) g/km Convertible: (128) g/km
	BMW 220d (Coupé and Convertible).
ine with	 BMW TwinPower Turbo four-cylinder diesel engine with 190hp, 140kW and 400Nm torque Acceleration 0-62mph Coupé: 7.1 (7.0) seconds Convertible: 7.5 (7.4) seconds Top speed Coupé: 143 (143) mph / 230 (230) km/h Convertible: 140 (140) mph / 225 (225) km/h Combined fuel consumption Coupé: 64.2 (65.7) mpg / 4.4 (4.3) I/100km Convertible: 60.1 (64.2) mpg / 4.7 (4.4) I/100km CO₂ emissions Coupé: 115 (113) g/km Convertible: 124 (117) g/km
	BMW 220d xDrive (Coupé).
ine with	 BMW TwinPower Turbo four-cylinder diesel engine with 190hp, 140kW and 400Nm torque Acceleration 0–62mph: (6.9) seconds Top speed: (140) mph / (225) km/h Combined fuel consumption: (60.1) mpg / (4.7) l/100km

- CO₂ emissions: (124) g/km


BMW 218d (Coupé and Convertible).

ne with	 BMW TwinPower Turbo four-cylinder diesel engine with 150hp, 110kW and 320Nm torque Acceleration 0–62mph Coupé: 8.4 (8.2) seconds Convertible: 8.9 (8.7) seconds
	 Top speed Coupé: 132 (132) mph / 213 (213) km/h Convertible: 129 (127) mph / 208 (205) km/h Combined fuel consumption Coupé: 64.2 (67.3) mpg / 4.4 (4.2) I/100km Convertible: 60.1 (62.8) mpg / 4.7 (4.5) I/100km

CO₂ emissions
 Coupé: 116 (111) g/km

BMW EfficientDynamics Making light work of lower fuel consumption.

Whether the goal is maximum performance or minimum fuel consumption - for BMW, the focus is always on delivering quintessential BMW driving pleasure. BMW EfficientDynamics is the strategy developed by BMW to minimise fuel consumption and emissions while simultaneously increasing dynamics and driving pleasure. It is a comprehensive technology package that encompasses the engine, energy management and the vehicle concept - and is standard in every BMW.



OUTSTANDING: DRIVE PERFORMANCE CONTROL.

Alters the characteristics of the vehicle, for example the steering, to suit the driver's requirements, by selecting either Comfort, Sport or Sport+mode (available in conjunction with Sport and M Sport models, Sport automatic transmission, Variable Sport Steering and Adaptive M Sport Suspension). The ECO PRO mode helps to minimise fuel consumption and displays potential savings in the instrument cluster.



ENGINES.

The BMW TwinPower Turbo petrol engines feature remarkably agile power delivery and excellent responsiveness, even at low engine speeds. At the same time they are more efficient, with fewer emissions and improved performance to that of their predecessors.

The BMW TwinPower Turbo diesel engines are characterised by outstanding responsiveness and power delivery at all engine speeds. They are also breathtakingly dynamic, highly fuel-efficient and, as expected, produce low emissions.

VEHICLE CONCEPT.

Thanks to targeted **aerodynamic measures**, every BMW boasts excellent air resistance figures. This has a positive impact on efficiency and driving stability, and reduces the level of noise in the interior. These features include the flat undercarriage cover and the Air Curtain in the front apron.

ENERGY MANAGEMENT.

In conjunction with BMW Professional Multimedia navigation system, ECO PRO Analyser evaluates the driver's driving style – before, during and after a journey - including how efficiently they accelerate, brake and change gear then shows this information on the display during the journey. These useful ECO PRO tips help the driver to adopt an even more efficient way of driving.

The eight-speed **Sport automatic transmission with Steptronic** ensures smoother gear shifts and greater driving comfort, thanks to fast engine speed transitions and short shift times. Includes launch control functionality and Optimum Shift Indicator when in manual mode.

Route planning by individually defined criteria including ECO PRO route and Online Route calculations. Intelligent Route-ahead Assistance informs the driver of the most efficient driving style by anticipating the road conditions ahead, it recognises bends, roundabouts, T-junctions, speed limits and motorway exits along the chosen route then gives tips like when to stop accelerating.

more effectively.

The **Optimum Shift Indicator** display is positioned directly in your line of vision and advises which gear to select in order to increase fuel efficiency. Also, depending on your driving style, the system also recommends how to go up and down the gears

BMW ConnectedDrive In touch with your world.

Our world is becoming more connected every day with instant access to information at anytime and anyplace. With your BMW being an integral part of your lifestyle we believe it's important that you can keep up to date from the behind the wheel. BMW ConnectedDrive delivers intelligent solutions that allow you to remain connected whilst on the move.

Wherever your journey may lead, you can stay in touch. The range of innovative functions from BMW provide optimum integration between the driver, vehicle and the world outside - anytime, anywhere. BMW ConnectedDrive Driver Assistance offers a comprehensive range of advanced systems from BMW ConnectedDrive that seamlessly integrate the driver into their immediate environment. Headlights, sensors, cameras and radars can combine to ensure the driver is fully informed about what is happening around them, delivering superior comfort and convenience as well as enhanced safety for both passengers and other road users.



Advanced driver assistance systems can connect you to the outside world so that you know exactly what is happening around you, premium traffic solutions ensure you are taking the most time efficient route whilst online services provide direct access to information about your current location or chosen destination. Today, driving enjoyment is derived as much from being informed and relaxed as it is from impressive performance and efficiency – discover how the comprehensive range of ConnectedDrive technologies can enhance the connected capabilities of your Ultimate Driving Machine.

For more information please visit:

www.bmw.co.uk/connecteddrive www.bmw.ie/connecteddrive





Intelligent Headlights. A tailored combination of advanced Driving Assistant. A combination of camera-based driver headlight technologies combine to ensure optimum illumination assistance systems provide enhanced safety and reduce the of the road ahead without glaring on-coming traffic or other road risk of potential collisions, at both high and low speeds. Lane users. The independent beam distribution of BMW Adaptive Headlights combine with BMW High-beam Assistant and BMW Selective Beam function that monitors the road ahead and controls the beam distribution of the headlights to improve visibility at night and in poor weather conditions. Whilst Xenon headlights include bi-xenon and LED technology to enhance the visual styling appeal in all conditions.

The optional **Online Entertainment** provides direct and unlimited access to millions of music tracks from Napster without the need for a mobile or MP3 device in the vehicle. Also enables the use of up to three mobile devices to the Napster premier account (including the vehicle), allowing you to create a playlist at home and have this same playlist available to stream in the vehicle.

> Departure Warning detects lane markings and alerts the driver with a vibration through the steering wheel should the vehicle unintentionally deviate from the lane of travel. Forward Collision Warning monitors vehicles ahead and warns the driver by an optical and acoustic alert if their approach could escalate into a rear-end collision, escalating to proactively engage braking for rapid reaction to potential vehicle collisions at higher speeds.

Suspension.

Innovative systems for more driving pleasure.



Intelligent **xDrive** adapts perfectly to even the most challenging road surface conditions, always offering outstanding traction. With xDrive and Dynamic Stability Control (DSC), the vehicle remains directionally stable and on track. Split second response times allow xDrive to distribute drive power flexibly between the two axles for optimum grip. In this way, xDrive combines the advantages of all-wheel drive - traction, directional stability and safety - with classic BMW agility.

The standard **rear-wheel drive** forms the basis for classic BMW steering precision, agility and sporty driving characteristics. At the same time, this drive configuration enables an ideal weight distribution across the entire chassis. This makes for perfect transmission of power and traction to the road.

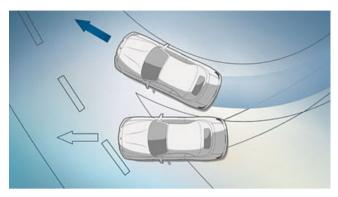
Optional eight-speed **Sport automatic transmission** with Steptronic adapts to suit different styles of driving. The close spacing of gear ratios enables maximum use of the optimum rev range, lowering fuel consumption and enhancing shift comfort.

The optional Adaptive M Sport suspension is an adjustable and dynamically variable suspension system. Shock absorber settings are controlled by the Drive Performance Control button and iDrive settings to allow for a more sporty set up without any loss in ride comfort. Includes Drive Performance Control with ECO PRO, Comfort, Sport and Sport+ modes.

Optionally available Variable sport steering with Servotronic creates a direct and agile steering response and ensures less physical effort is required to turn the wheel. It reacts to the angle of the steering wheel with varying steering ratios. This improves handling when driving more dynamically and also makes parking and turning easier.

An ideal **50:50 weight distribution** helps ensure great directional stability, agile handling and a precise steering response. A lower centre of gravity, along with a long wheelbase with short overhangs, generates optimal conditions for these positive driving characteristics.

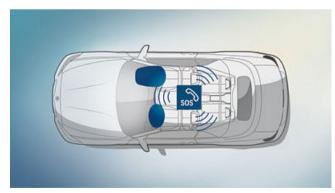
Safety. Technology at the highest level.



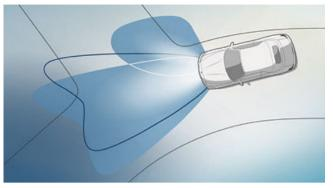
Dynamic Stability Control (DSC) recognises any risk of skidding and stabilises the vehicle by intervening in engine and brake management.



The **Air Curtain** channels the air flow at the front apron and front wheels, thereby reducing turbulence, air resistance and fuel consumption.



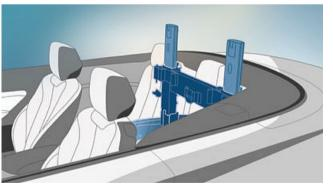
BMW Emergency Call automatically establishes a connection with to the UK based emergency services centre and sends additional data such as the vehicles location - via the in-built telematics system.



Adaptive headlights with variable light control provide optimal illumination in every situation and therefore help to improve active safety.



Type pressure monitoring. Sensors on each wheel assess the tyre pressure and temperature then warns the driver of any loss of pressure via a light in the display where greater pressure loss is signalled by a three-level warning strategy.



The **Rollover protection system** is fully recessed and features roll bars which extend automatically should the vehicle ever overturn, thereby protecting occupants in the Convertible.




INDIVIDUALITY AND CHOICE.

EQUIPMENT: SE, Sport, M Sport, M240i, Equipment Highlights, Light Alloy Wheels and Genuine BMW Accessories.

COLOURS: Exterior, interior and upholstery colours.

BMW SERVICE: BMW Service, BMW Financial Services and BMW Experience.











34135 Equipment

THE BMW 2 SERIES SE COUPÉ AND CONVERTIBLE.



[01] The BMW 2 Series Convertible in the optional Sparkling Brown metallic paint and optional 18" light alloy Double-spoke style 385 wheels.

[02] The cockpit with standard Sport multi-functional leather steering wheel, single-zone automatic air conditioning and BMW Professional Radio with 6.5" display makes an immediate impression.

[03] The BMW 2 Series Coupé in standard Alpine White non-metallic paint with 17" light alloy Y-spoke style 380 wheels (standard for SE).

[04] Optional Dakota leather upholstery shown here in Terra lend the interior an elegant and comfortable atmosphere.



[05] Optional 17" light alloy Double-spoke style 655 wheels, 7.5J x 17 with 225/45 R17 tyres (Coupé and Convertible).

THE BMW 2 SERIES SPORT COUPÉ AND CONVERTIBLE.

Interior equipment features:

- Ambient lighting switchable BMW Classic Orange/Cold White LED Door sill finishers, front with BMW designation
- Interior trim, High-gloss Black with Coral Red finisher
- Remote control with integrated key, with inset in Red
- Sport instrument cluster
- Sport multi-function leather steering wheel, Black with Red stitching and Speed limiting function
- Sport seats, driver and front passenger
- Track cloth upholstery

a sporty and elegant look in the interior.

Exterior equipment features:

- 17" light alloy wheels Star-spoke style 379
- Exhaust tailpipe(s), Dark Chrome, round, left
- Front air inlet with high-gloss Black finisher
- Kidney grille with extra-wide high-gloss Black vertical slats
- Rear bumper with high-gloss Black finisher



[03] Standard Sport seats in optional Black Dakota leather with Red highlight underscore the sporty ambience.

[02] 17" light alloy Star-spoke style 379 wheels, 7.5J x17 with 225/45 R17 run-flat tyres (Coupé and Convertible).

[04] 18" light alloy Y-spoke style 384 wheels, 7.5J x 18 with 225/40 R18 front and 8J x 18 $\,$ with 245/35 R18 rear run-flat tyres (Coupé and Convertible).





[05106] The BMW 2 Series Sport Convertible in optional Mineral White metallic paint and the BMW 2 Series Sport Coupé in optional Mineral Grey metallic paint.

THE BMW 2 SERIES M SPORT COUPÉ AND CONVERTIBLE.

Interior equipment features:

- Ambiance lighting switchable
- Drive Performance Control with additional Sport+ mode, in addition to ECO PRO, Comfort and Sport modes
- Gearshift lever with M designation, short-shift (with manual transmission)
- Headlining, Anthracite (Coupé only)
- Hexagon cloth/Alcantara upholstery, Anthracite
- Interior trim, Aluminium Hexagon with Estoril Blue trim finisher
- M Sport multi-function leather steering wheel, finished in Nappa leather
- Remote control with integrated key, with inset in Blue
- Sport Instrument cluster with differentiated dial design featuring finer chrono-scaling
- Sport seats, driver and front passenger

Exterior equipment features:

- 18" light alloy wheels M Star-spoke style 461 M
- Exhaust tailpipe, Chrome single, round left
- Exhaust tailpipe, Chrome dual, round, left (220d, 225d, 220i, 230i)
- Exterior trim, High-gloss Shadowline
- Kidney grille, Chrome with eight extra-wide High-gloss Black vertical slats
- M aerodynamic bodystyling
- M logo designation in Chrome on left and right front wings
- M Sport suspension





[01] Together with the Aluminium Hexagon interior trim, the M leather steering wheel with multi-function buttons creates a sporty look in the interior.

[02] Door sill finisher with M designation.



[03] The Sports seats in Hexagon cloth/Alcantara in Anthracite with contrast stitching in Royal Blue underscore the powerful, sporty look.

[04] 18" M light alloy Double-spoke style 461 M wheels with 7.5J x 18 with 225/40 R18 tyres front and 8J x 18 with 245/35 R18 rear. (Coupé and Convertible).

05 🗆



[05 I 06] The BMW 2 Series M Sport Coupé and Convertible in exclusive optional Estoril Blue metallic paint.

THE BMW M240i COUPÉ AND CONVERTIBLE. MDNA INCLUDED.

The BMW M240i benefits from the unique expertise of BMW M engineers, with a specially fine-tuned powertrain, chassis and steering system. As a driver, you feel it most in the precise, sporty handling, which makes for a particularly intense driving experience. The M Performance TwinPower Turbo six-cylinder in-line petrol engine delivers 340hp (250kW) of power and a maximum torque of 500Nm – accompanied by a unique sound. The end result is an automobile that offers an exhilarating combination of sheer dynamism and everyday usability. The low-set M Sport suspension with variable damper control, the responsive variable sport steering and exclusive 18" light alloy wheels with High-grip tyres combine to masterfully transmit power to the road. The M Aerodynamic bodystying with Airblades, M rear spoiler, side skirts and a diffuser insert in the rear apron visually underscores the vehicle's dynamic appearance. The interior features Sport seats and an easy-grip M leather steering wheel with contrast stitching for a powerful and convincing look.





//M 2401



The rear of the M240i car features a **M rear spoiler** and distinctive model designation.

The door sill finishers also feature M240i lettering.

6M₀HK 7296



EQUIPMENT HIGHLIGHTS.



[01] Adaptive headlights with variable headlight beam distribution provides optimal illumination of bends at extended with Xenon and LED technology for side and daytime driving distances.

[02] Glass sunroof, electric, with sun protection, and convenient opening and closing functions via remote key (Coupé only).

[03] High-gloss Shadowline exterior trim features window trim strips in High-gloss Black.


[04] Xenon headlights include four illuminated corona rings lights also with LED eyebrow and automatic beam-throw control. (Standard with M Sport and M240i).


[05] The Chromeline exterior trim with details in Chrome give the vehicle a particularly sophisticated look.

[06] The fog lights in the front apron, heated exterior mirrors and windscreen washer jets ensure better visibility and improved safety.

[07] Thanks to its striking LED rear light bars, the vehicle is instantaneously recognisable as a BMW.







[08] Comfort Access makes opening the doors and starting [11] Exhaust tailpipe in Dark Chrome, single, is standard the engine without having to use the car key possible.

[09] The rain sensor including automatic headlight activation automatically switches on the windscreen wipers and headlights.

[10] The acoustic soft-top is characterised by its great insulating properties and can also be opened or closed while driving at speeds up to 31mph.

with 218i/d Sport models.

[12] The detachable towbar with removable head ensures that the sporty design of the vehicle's rear is maintained when not being used.

[13] The scratch-resistant window in the soft-top offers good rear visibility in the BMW 2 Series Convertible.

[14] The wind deflector provides the driver and front passenger with effective protection from draughts. When not in use, it can be compactly stored in a bag in the luggage compartment.

EQUIPMENT HIGHLIGHTS.



[01] Standard front seats offer manual adjustment options for the fore-and-aft position, backrest angle, headrest and seat including multi-function buttons, with three spokes is height and easy-entry function.

[02] Standard with the BMW Professional Multimedia Navigation system, the iDrive Touch Controller provides intuitive control via the touchpad.


[03] The M Sport multi-function leather steering wheel features multi-function buttons, more pronounced thumbrests and a thicker rim for a better grip (standard with M Sport and M240i).


[04] Sport leather steering wheel, black with red stitching, standard with Sport models.


[05] Front Sport seats offer great comfort and perfect lateral [07] Air-conditioning, automatic with two-zone control support thanks to their manual or electrical adjustment options for various parts of the seat.

[06] The eight-speed Sport automatic transmission allows for both comfortable cruising and a dynamic driving style.

shown here on the BMW 2 Series Convertible, includes temperature controls for driver and passenger and personal profile functionality (standard with M240i).







[08] Ambient lighting features numerous LED lights both inside and outside the car for increased convenience and a sophisticated look.

[09] Navigation system – BMW Professional Multimedia, including 8.8" display, 20GB of data storage, iDrive Touch Controller, 8 programmable favourite buttons, route planning including ECO PRO route, multiple map views and 3D city model.

[10] The Speed limit display keeps the driver informed of the maximum permissable speed of the road and displays it in the instrument cluster.

Standard equipment Optional equipment

[11] Loudspeaker system - harman/kardon has a powerful 360W digital amplifier, seven channels, vehicle-specific equalizing and 12 loudspeakers for outstanding sound quality.

[12] The Reversing Assist camera shows the area behind the vehicle on the Control Display. Interactive guide lines and obstacle markings help the driver when reversing.

[13] Driving Assistant issues a warning whenever it detects an unintentional lane change or possible collision at speeds of up to 35mph, and will brake automatically in the event of an emergency.


[14] When the backrest is folded down, the through-loading system enables the transportation of long objects.

WHEELS AND TYRES.

Standard equipment Optional equipment

01 🗆 04 □ 02 07 🗆 03 🔳

GENUINE BMW ACCESSORIES.





[01] The racing bicycle holder is crafted from high-quality materials and can be easily mounted on the roof using a simple clamping system. No tools required.

[02] The coat hanger from the Travel & Comfort system range allows clothes to be transported without creasing. Detachable for use outside the vehicle.

[01] 17" light alloy Double-spoke style 655 wheels, 7.5J x 17 [04] 18" light alloy Double-spoke style 385 wheels, with 225/45 R17 tyres (Coupé and Convertible).

[02] 17" light alloy Star-spoke style 379 wheels in Orbit Grey [05] 18" M light alloy Double-spoke style 461 M wheels in and burnished metal, 7.5J x 17 with 225/45 R17 run-flat tyres (Coupé and Convertible).

[03] 17" light alloy Y-spoke style 380 wheels, 7J x 17 with 205/50 R17 tyres (Coupé and Convertible).

7.5J x 18 with 225/40 R18 front and 8J x 18 with 245/35 R18 rear run-flat tyres (Coupé and Convertible).

Ferric Grey, with 7.5J x 18 with 225/40 R18 tyres front and 8Jx 18 with 245/35 R18 rear tyres (Coupé and Convertible).

[06] 17" light alloy Turbine style 381 wheels, 7.5J x 17 with 225/45 R17 tyres (Coupé and Convertible).

[07] 18" light alloy Y-spoke style 384 wheels, 7.5J x 18 with 225/40 R18 front and 8J x 18 with 245/35 R18 rear run-flat tyres (Coupé and Convertible).

[08] 18" M light alloy Double-spoke style 461 M wheels with 7.5J x 18 with 225/40 R18 tyres front and 8J x 18 with 245/35 R18 rear. (Coupé and Convertible).

[09] 18" M light alloy Double-spoke style 436 M wheels in Ferric Grey with 7.5J x 18 with 225/40 R18 tyres front and 8Jx 18 with 245/35 R18 rear. Includes specially developed non run-flat high-grip tyres for improved transverse dynamism and shorter stopping distances (M240i).

[03] Fitted luggage compartment mat, Sport. This durable, non-slip mat protects against dirt and moisture. Its black and red design complements the Sport model.

[04] The snap-in adapter for the Samsung Galaxy S4 provides a safe docking system with a quick charging function. Music files can be played back through the vehicle's loudspeakers.

[05] Hard-wearing USB cable adapter for integrating and simultaneously charging compatible Apple iPod[™] and iPhone[™] devices.

[06] All-weather floor mats, Sport. Perfectly fitted to the front footwells, these mats protect from moisture, dirt and mould.

EXTERIOR COLOURS.



■ Non-metallic 668 Black¹


■ Non-metallic 300 Alpine White



□ Metallic 475 Black Sapphire



□ Metallic B66 Moonlight Silver¹







D Metallic B38 Midnight Blue¹



D Metallic B44 Valencia Orange¹



□ Metallic B39 Mineral Grey



Metallic A96 Mineral White¹



D Metallic A83 Glacier Silver



Metallic A75 Melbourne Red

Not available with M Sport/M240i.
 ² Exclusively available with M Sport/M240i.


M SPORT



□ Metallic B45 Estoril Blue²

INTERIOR COLOURS.





Available with

CLOTH/LEATHER UPHOLSTERY



Hexagon cloth/ Alcantara upholstery Anthracite with Blue hexagonal highligh

	LEATHER	Available with	
		□ SE □ Sport □ M Sport ■ M240i	Dakota leather Black
		□ SE □ Sport □ M Sport ■ M240i	Dakota leather Terra
		□ SE □ Sport □ M Sport ■ M240i	Dakota leather Oyster with Dark Oyster highlight and Black colour world
		□ Sport	Dakota leather Black with Red highlight
ery ight		□ Sport □ M Sport ■ M240i	Dakota leather Coral Red with Black highlight



INTERIOR TRIMS	Available with	
	SE SE	Satin
	□ SE □ Sport	Dark with
	□ Sport □ M Sport □ M240i	High- with
	Sport	High with
	□ SE □ Sport □ M Sport □ M240i	Brusl with
	□ SE □ Sport □ M Sport □ M240i	Brusl with finish
	■ M Sport ■ M240i	Alum with
	□ M Sport □ M240i	Alum with finish
	□ SE □ Sport □ M Sport □ M240i	Finel with

Please note that even normal long or short-term use can lead to unrecoverable upholstery damage. This can be caused in particular by non-colourfast clothing.

Standard equipment Optional equipment

n Silver

rk Pearl h Oxide Silver finisher

h-gloss Black h Oxide Silver finisher

h-gloss Black h Coral Red finisher

ushed Aluminium h Oxide Silver finisher

ished Aluminium h Black High-gloss sher

minium Hexagon h Estoril Blue finisher

minium Hexagon h Black High-gloss sher Available with SE (Convertible) Sport M Sport M240i

INTERIOR COLOUR

Available with



Black

Fineline Pure wood with Oxide Silver finisher

SOFT-TOP COLOURS
Available with

SE
Sport

MSport
MSport

eline Stream wood h Oxide Silver finisher

THE BMW SERVICE CONCEPT:

When you buy a BMW, you can look forward to superb service and comprehensive can access the vehicle data. They will contact you when necessary to arrange customer care. Condition Based Service tracks service fluids and parts subject a service appointment where the required repairs can be performed, using to wear, and where appropriate indicates required service stops on the display. In combination with BMW TeleServices, the vehicle data collected by Condition Based Worldwide, you can call on more than 3,300 Service Authorised Workshops Service are automatically transmitted to BMW. Your preferred **BMW Service Retailer** in more than **150 countries**.

BMW SERVICE INCLUSIVE.



BMW Service Inclusive:

Wouldn't it be good to know your comprehensive servicing costs in advance? Well, that's exactly what BMW Service Inclusive¹ provides and for a low one-off payment.

BMW Service Inclusive¹ lasts for 5 years or 50,000 miles (whichever occurs first) and covers all your vehicle's comprehensive servicing requirements. Alternatively you can choose BMW Service Inclusive Plus¹ which in addition to servicing also covers maintenance items such as brake pads, brake discs and windscreen wipers. And whenever

servicing and maintenance work is carried out on your BMW, you can be sure that it will only be done by fully qualified BMW Service Approved Technicians at one of over 150 BMW Service Authorised Workshops around the country. Furthermore, only Genuine BMW Parts are used – each covered by a two year warranty, BMW Service Inclusive and Service Inclusive Plus are transferable to subsequent owners within the time and mileage period. which can enhance the resale value of vour car.2

www.bmw.co.uk/serviceinclusive

Genuine BMW Parts, so your driving pleasure can continue indefinitely.

BMW CONNECTED DRIVE SERVICES.



BMW ConnectedDrive Services. A function using the built-in BMW SIM card to provide telematic and online services that are fully integrated into your BMW vehicle. All services require connection to a UK mobile network. Some services are available in other European countries. The range of ConnectedDrive Services that are available depends on the specification of the vehicle. The service duration varies depending on the ConnectedDrive Service.

BMW FINANCIAL SERVICES.



BMW Financial Services: BMW finance and insurance solutions designed to help you drive the BMW of your choice. All our products offer vou the flexibility to customise your finance, making driving any BMW a reality. After all, who knows more about financing your BMW than BMW.

For customers in the United Kingdom If you would like to find out more information, visit www.bmwfs.co.uk Here, you will also find details of our comprehensive range of products and current offers engineered for every eventuality. BMW (UK) Ltd is a credit broker and not a lender. Finance is subject to status and available to over 18s in the UK only. Guarantees and

indemnities may be required. Finance is provided by BMW Financial Services (GB) Limited, Summit ONE, Summit Avenue, Farnborough, Hampshire GU14 0FB.

For further information on BMW

terms and conditions please visit

connecteddrive-information

ConnectedDrive Services and

www.bmw.co.uk/

For customers in Ireland If you would like to find out more information, visit http://www.bmw.ie/ en/topics/owners/for-owners/ bmw-financial-services.html Here, you will also find details of our comprehensive range of products and current offers engineered for every eventuality. Finance is subject to status and available to over 18s in the IE only. Guarantees and indemnities may be required. Finance is provided by BMW Financial Services (Ireland) Limited. Swift Square, Santry Demesne, Santry, D09 R802, Dublin, Ireland.

THE BMW EXPERIENCE.



BMW News: To ensure you're one of the first to hear the latest BMW news and developments, BMW UK offer an email programme. Sign-up at: www.bmw.co.uk/newsletter



BMW World, an iconic building in the Munich skyline. The BMW World is a true brand experience where it's possible to marvel at the historic BMWs in the museum, learn about our engineers' newest innovations and take a tour of the plant to experience with your features. own eyes the cutting-edge and exacting methods used to create a BMW.



BMW Magazine: Every new BMW customer receives a complimentary subscription to BMW Magazine. This publication features all the latest news and developments from BMW, together with a variety of driving and lifestyle

Service Inclusive and Service Inclusive Plus are available as cost options. Terms and conditions apply, for full details speak to your retailer or visi www.bmw.co.uk/serviceinclusive For further information, please contact your local BMW Retailer



BMW EMERGENCY SERVICE.



BMW Emergency Service, BMW Emergency Service is the only roadside and assistance programme designed specifically for BMW vehicles offering an exceptional range of benefits and services. It is available 24 hours a day. 7 days a week and utilises a dedicated fleet of BMW Approved Technicians, equipped with Genuine Parts and tools. ensuring that you and your vehicle receive the best possible care in the event of any motoring emergency.

This tailor-made programme has been specifically designed to meet the needs Financial Services offers a range of of BMW drivers travelling in the UK, Republic of Ireland and Continental Europe giving complete reassurance and peace of mind. Every new BMW is covered for three years.



SHAPING THE FUTURE-**RESPONSIBLY.**

In 2015, the BMW Group was once again listed in the Dow Jones Sustainability World and Europe Indices and thus ranked one of the most sustainable automotive companies worldwide. The development of efficient vehicle concepts and eco-friendly production processes, up to and including recycling, is an integral part of our engineering philosophy. Thanks to BMW EfficientDynamics, the CO₂ emissions of our European new-vehicle fleet have dropped by more than 30% since 1995. Over the period from 2006 to 2020 we are also aiming to achieve a 45% reduction in the amount of resources – such as water and energy – that our manufacturing operations consume, Since 2007. production in our engine plant in Stevr, Austria, has generated zero waste water. And of course each of our vehicles is designed for easy and economical recycling after its long running life. Please contact your BMW Centre on all matters regarding your end-of-life vehicle. For further information please visit our website

www.bmw.co.uk/EfficientDynamics www.bmwgroup.com/responsibility www.bmw.com/recycling

More about BMW

www.bmw.co.uk www.bmw.ie



The models illustrated in this brochure show the specifications and configurations (standard and optional equipment) of vehicles produced by BMW AG for the German market. According to the specific requirements of other markets, alterations in standard and optional equipment and the configurations available for the different models, as described in this brochure, may occur. For more precise information about country-specific vehicle versions, please contact your local BMW Retailer. Subject to change in design and equipment. Part number 95 38 1 004 012. July 2016.

© BMW AG, Munich/Germany. Not to be reproduced wholly or in part without written permission of BMW AG, Munich.

411 002 246 21 2 2016 BM. Printed in Germany 2016.

